AIICO CAPITAL

Daily Financial Market Update

www.aiicocapital.com f 🍠 in 💿 / aiicocapitalng

FIXED INCOME MARKET

Opening system liquidity increased with a balance of c.₦341.69 billion, compared to yesterday's opening balance of c.₦309.46 billion. Consequently, the Overnight Policy Rate (OPR) and Overnight Rate (O/N) decreased to 10.50% and 10.81%, respectively compared to yesterday's rate of 11.13% and 11.69% respectively.

Treasury Bills

The treasury bills market opened bullish, with buy interests seen across the mid-to-long end of the curve. Towards the end of the trading session, we noticed some sell interests, particularly on the November-December papers, although less aggressive. Average yield lost 2bps to settle at 2.74%.

Bonds

The local bonds market started with a partly mixed bias today, with bearish sentiment across most papers; 2028, 2032, and 2049 maturities However, buyers came in to cherry-pick towards the end of the session. Consequently, average yield shed 7bps to 13.38%.

Eurobonds

The Nigeria's Eurobonds market traded bearish today, as sell interests rattled across the SSA region. After the market opened weak earlier today, the sell interests were further exacerbated into the session as market players tilted attention to the testimony of Fed Chairman, Jeremy Powell at the Congress. The average yield edged up by 2bps to 11.79%.

Macro Indicators	
GDP (Q4 2022)	+3.52% (Q3 2022: +2.25% y/y)
Inflation	21.82% (Dec'22: 21.34%)
External Reserve (US\$'billion)	36.61 (-0.18% YTD)
Monetary Policy Rate	17.50%
Cash Reserve Requirement (CRR)	32.50%
Brent Crude Price US\$/bbl	*86.28(+0.12% d/d)

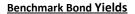
Source: NBS,CBN, AllCO Capital

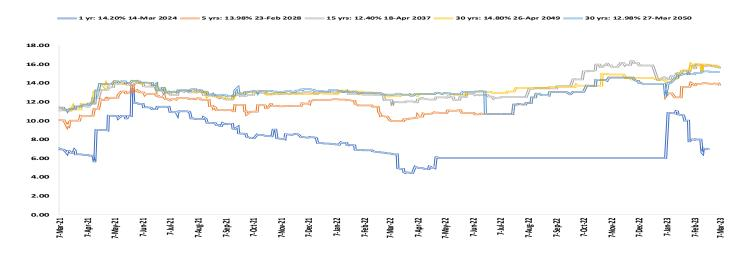
	07-Mar-23	06-Mar-23	Change in Rate
65 days	2.50%	3.82%	-1.32%
93 days	1.78%	4.11%	-2.33%
338 days	3.66%	3.66%	→ 0.00%

	07-Mar-23	06-Mar-23	Change in Yield
5 yrs: 16.2884% 17-Mar-2027	12.92%	12.92%	-→ 0.00%
10 yrs: 12.50% 27-Apr-2032	14.42%	14.42%	⇒ 0.00%
20 yrs: 13.00% 21-Jan-2042	14.93%	14.43%	0.50%
30 yrs: 12.98% 27-Mar-2050	15.00%	15.20%	·0.20%

Source:	FMDQ	DQL	for	07	March	2023

	07-Mar-23	06-Mar-23	Change in Yield
1 yr: NGERIA 6 3/8 07/12/23	7.80%	7.05%	0.75%
5 yrs: NGERIA 6 1/2 11/28/27	11.39%	10.92%	0.47%
10 yrs: NGERIA 7.875 02/16/32	12.00%	11.83%	0.17%
15 yrs: NGERIA 7.696 23/02/38	12.01%	11.75%	• 0.26%
30 yrs: NGERIA 9.248 01/21/49	12.11%	11.87%	0.24%
7.125% ECOTRAN 16/02/26	11.65%	11.65%	→ 0.00%





AIICO CAPITAL

Equities

The Nigerian bourse closed on a flat note today, as the Nigerian Stock Exchange All Share Index (NGX ASI) remained unchanged to close at 55,603.94 points while year-to-date return closed at c.8.49%.

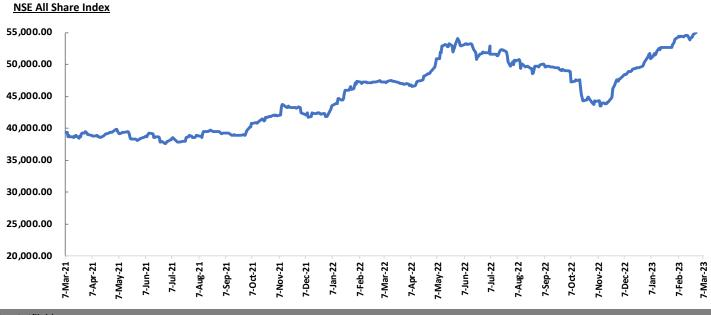
Selling interest in UBA (-0.15%) GTCO (-0.1%), and ZENITHBANK (-0.35%) drove the flat trend that was recorded today.

The NGX Industrial Goods index appreciated in value by 0.33%, while the Consumer Goods, Oil & Gas and Banking sectors depreciated in value by c. 0.05%, c. 0.42% and c. 1.03%, respectively.

Top 5 Equity Advancers						
Name (Symbol)	Closing Price	Gain(N)		% Change		
CAVERTON	1.14	0.10	ተ	9.62%		
UACN	9.20	0.65	♠	7.60%		
WAPIC	0.42	0.02	♠	5.00%		
MANSARD	2.09	0.09	♠	4.50%		
CHAMS	0.27	0.01	♠	3.85%		
Source: NGX, AIICO Capital						

AIICO Money Market Fund (AMMF)							
Net Yield (As at 3rd	3rd Mar 2023)			12.7900%			
Added Benefit			Personal accident insurance cover				
	W-o-W MTD YTD						YTD
NGX ASI	♦ 0.00%	∳ -0.	.36%	♦	-0.36%	Ŷ	8.49%
NSE Banking Index	↓ -1.03%	∳ -2.	29%	♦	-2.29%	Ŷ	9.23%
NSE Insurance Index	1.48%	1 0.	16%	r	0.16%	Ŷ	3.14%
NSE Industrial Goods Index	n 0.33%	1 0.	26%	T	0.26%	Ŷ	5.04%
NSE Consumer Goods Index	- 0.05%	1 3.	09%	T	3.09%	Ŷ	17.87%
NSE Oil & Gas Index	- 0.42%	- 4.	.53%	V	-4.53%	A	16.71%

Top 5 Equity Decliners						
Name (Symbol)	Closing Price	Loss(N)		% Change		
MRS	31.05	-3.45	₽	-10.00%		
NCR	2.92	-0.32	₽	-9.88%		
MULTIVERSE	3.57	-0.39	₽	-9.85%		
VERITASKAP	0.20	-0.02	₽	-9.09%		
CUTIX	2.00	-0.20	₽	-9.09%		
Source: NGX, AllCO Capital						



Important Disclaimers

This document has been issued and approved by AIICO Capital and is based on information from various sources that we believe are reliable. However, no representation is made that it is accurate or complete. While reasonable care has been taken in preparing this document, no responsibility or liability is accepted for errors or fact or for any opinion expressed herein. This document is for information purposes only. It does not constitute any offer or solicitation to any person to enter into any trading transaction.

Investments discussed in this report may not be suitable for all investors. This report is provided solely for the information of AIICO Capital clients who are then expected to make their own investment decisions. AIICO Capital conducts designated investment business with market counter parties and customers and this document is directed only to such persons. AIICO Capital accepts no liability whatsoever for any direct or consequential loss arising from any use of this report is contents. This report is for private circulation only and may not be reproduced, distributed or published by any recipient for any purpose without prior express consent of AIICO Capital. Users of this report should bear in mind that investments can fluctuate in price and value. Past performance is not necessarily a guide to future performance.